

all a

SENSOR PRODUCTS SELECTION MANUAL

Wenzhou Gtric Technology Co., Ltd. TEL:0577-62734566 Web:http://www.gtric.com Mail: yaohaofeng@gtric.com

Company introduction

Wenzhou Gtric Technology Co., Ltd. is located in Yueqing IoT sensors Park, which covers 5,000 square meters, with over 100 employees. We are focuses on intelligent manufacturing and industrial automation, our main businesses are sensors, encoders, button switch, coupling, expansion set and other industrial automation products, providing standard and individual products and solutions for customers.

Our products cover over 20 series, 1000specificatison, which have passed CCC, CE, UL, ISO9001 certification as well as EU RoHS Environmental Directives.

Based on our technical advantages, Gtric can provide industrial automation solution according to customers' requirements.

We support OEM & ODM, if you need please feel free to contact us

GTRIC

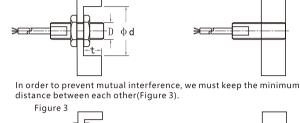
Sensor characteristics

Installation conditions

Non shielded proximity switches can achieve maximum operating distance (with the diameter of the relevant); but in order to prevent the switch around the metal impact on the switch, the sensor head must be in a certain gap with the surrounding metal (Figure 1).

Due to the special shielding effect inside the shield, the radial magnetic field of the side is reduced, and the induction distance is about 60% of the non shield type, because it can be flush mounted in the metal (Figure 2).

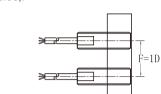
The magnetic sensor is not affected by the conditions of installation, as long as the material around the material is not magnetized.



E=3D

Figure 1

≽⊢



GTRIC

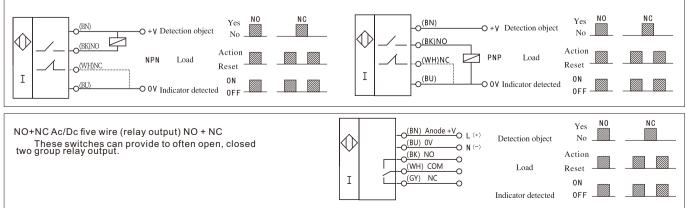
GTRIC

Figure 2

Please refer to the specific data of various types of instructions.

Sensor characteristics

Output mode and electrical characteristics DC 2-wire system NO or NC Yes The load must be connected in series in the sensor to work, 0 Detection object No \bigcirc there is a polarity and short circuit protection function; in the open Actio Reset circuit state, there is a very small leakage current; in the closed Load Ι (BU) ΟN circuit, the switching element has a smaller voltage drop. OFF 000 Indicator detected DC **3** -wire system(N,P type) NO or NC NC Yes (BN) No _____ 0 Detection object These switches are connected to the load and power supply \bigcirc 7 Action separately; the polarity, short circuit and overload protection NPN Load Reset function, and the residual current can be ignored. Ι (BU) ΟN 0FF O 0V Indicator detected Yes (BN) O + V Detection object No ☽ (BK) Action PNF Load Reset $\overline{}$ Ι ΟN (BU) -**O** 0V 0FF Indicator detected AC 2 - wire system NO or NC NC Yes Detection object No The load must be connected in series in the sensor, in the \bigcirc Action closed circuit, the switching element has a smaller voltage drop. AC Load Reset Ι 0 N (BU) ΟN Indicator detected 0FF DC 4-wire system (NPN,PNP Type) NO+NC Sensor switches can provide 2 groups of output NO+NC NC NO (BN) Yes Yes 0^(BN) -O +V Detection object -O +V Detection object C O^{(BK)NO} No No \bigcirc O^{(BK)NO} Action Action O^{(WH)NC} \square PNP Load NPN Load O^{(WH)NO} Reset Reset 1 0^(BU) L Ι Ι 0 N ΟN -0^(BU) O 0V Indicator detected O 0V Indicator detected 0FF OFF DC 4-wire system (NPN, PNP Type) NO/NC The switches can provide two groups of output NO or NC



GTRIC

Sensor characteristics

Series and parallel connection of proximity switch

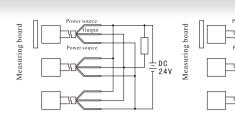
OR connection (NPN and PNP types can be used mixed) series When the proximity switch is OR connected, the action of any proximity switch can drive load. The quantity of the proximity switches depends on the sum of leakage current. More connections are available given that it doesn't affect the loading action.

AND connection (series)

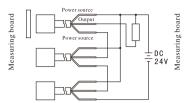
When the proximity switch is AND connected, the action of all proximity switches can drive load. The quantity of the proximity switches depends on the sum of saturation voltage. More connections are available given that it doesn't affect the supply voltage of the proximity switch. The response frequency of the proximity switch is the accumulation of initialized reset of various proximity switch.

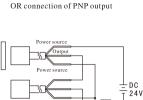
Series and parallel connection of proximity switch

AND connection (series) NPN, PNP mixed-use



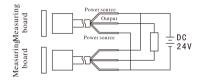
OR connection of NPN output





NPN connection of AND output





Promixity switches matters need attention

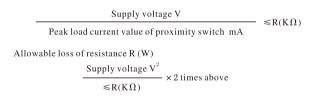
🔆 Cautions when connected or disconnected with the power supply

When connecting the proximity switch with the counter and the programmable controller, there isn't any problem because of the built–in initialized reset circui Please avoid the conditions mentioned below

The detection object lies around the detection distance of the proximity switch; For DC voltage type and DC switch type, when power supply is turned on (turned off), time constant rises (drops) greatly; There is self-excitation and noise when the AC switch type proximity switch is power-on (off)

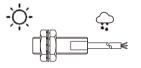
Capacitor, light load

The proximity switch can't have the capacitor or light that has larger jumping current as the load directly connected to be connected through a relay or series connected with a current-limiting resistance. The peak cuttent set by current-limiting resistance Ris within the load cuttent of the procimity switch; Make sure to connect through load.



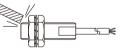
Installation notice of proximity switch

Don't use it in the open air, and use a protectivecover, if necessary.

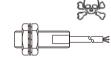


and use a protective cover, if necessary.

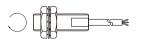
Don't knock the detection surface with hard objects



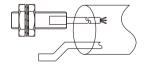
Don't use it in the environment with corrosive objects.



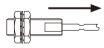
Don't fasten it with a big force, but fasten it with spring washer



The proximity switch must be equipped individually with metal flexible pipe, and don't make it with the electric line and power line in the same metal flexible pipe



Don't stretch the power line of the proximity switch with a big force.



GTRIC

GTRIC M12 Series Laser Photoelectric Sensors

GTRIC

GTRIC

GTRIC

GTRIC



* IP65 level of protection



Selection Guide

LS	12	— s	15	Ν	1	
1	2	3	4	5	6	

1 Model:LS: Laser Sensor

②DIA. of sensing side:Number: DIA. of sensing side (unit:mm)

③Sensing type:S: Diffuse reflective type、R: Retroreflective type、D: Through-beam type

④Sensing distance:Number: Sensing distance (unit:cm)

5Control output:N: NPN、P: PNP

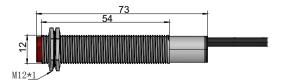
6 Operation mode: 1: Light ON、 2: Dark ON

Specifications

ModelNPN.NCLS12-S15N2LS12-R6MN2LPNP.NOLS12-S15P1LS12-R6MP1LPNP.NCLS12-S15P2LS12-R6MP2LDetection typeDiffuse reflectionRetro-reflectiveTSensingdistance0-15CM0-6MTSettingdistance(Sa0-1MM0-1MMTAdjustment methodTail potentiometerSettingtistanceSpot visible size: 2/1/0.5mmHysteresisSpot and beamSpot visible size: 2/1/0.5mmSLightpointing angle3°SSStandard targewhite card reficetion rate 90%SupplyvoltageDC:10-30VDCLeakagecurrentS0.6mAS00Hz(DC)SS					
ModelPNP.NOLS12-S15P1LS12-R6MP1LPNP.NCLS12-S15P2LS12-R6MP2LDetection typeDiffuse reflectionRetro-reflectiveTSensingdistance0-15CM0-6MTSettingdistance(Sa0-1MM0-1MMTAdjustment method0-1MM0-1MMTSpot and beamSpot visible size: 2/1/0.5mmSpot visible size: 2/1/0.5mmSpot visible size: 2/1/0.5mmHysteresisStandard targeshite card reficetion rate 90%Standard targeSpot visible size: SizeSupplyvoltageOpaque Objects and Transparent ObjectsSupplyvoltageDC:10-30VDCLeakagecurrentS0.6mAS00Hz(DC)SouthanderSouthanderResponsefrequency(F)SouthanderSouthanderSouthanderSouthanderStandard targeSouthanderSouthanderSouthanderSouthanderSupplyvoltageSouthanderSouthanderSouthanderSouthanderStandard targeSouthanderSouthanderSouthanderSouthanderSupplyvoltageSouthanderSouthanderSouthanderSouthanderSupplyvoltageSouthanderSouthanderSouthanderSouthanderSupplyvoltageSouthanderSouthanderSouthanderSouthanderSupplyvoltageSouthanderSouthanderSouthanderSouthanderSupplyvoltageSouthanderSouthanderSouthanderSouthanderSupplyvoltageSouthanderSouthanderSouthander <td< td=""><td colspan="2">LS12-D25MN1</td></td<>	LS12-D25MN1				
PNP.NOLS12-S15P1LS12-R6MP1LPNP.NCLS12-S15P2LS12-R6MP2LDetection typeDiffuse reflectionRetro-reflectiveTSensingdistance0-15CM0-6MTSettingdistance(Sa0-1MM0-1MMTAdjustment methodTail potentiometerSpot and beamSpot and beamSpot and beamSpot and beam3°10%Hysteresis3°3°10%Standard targewhite card reficetion rate 90%SupplyvoltageDetection targetOpaque Objects and Transparent ObjectsSupplyvoltageLeakagecurrentS0.6mA600Hz(DC)	S12-D25MN2				
Detection typeDiffuse reflectionRetro-reflectiveTSensingdistance0-15CM0-6M1Settingdistance(Sa0-1MM0-1MM1Adjustment methodTail potentiometer5Spot and beamSpot visible size: 2/1/0.5mm10%Hysteresis< <td><<td>\$10%Light pointing angle3°Standard targewhite card reficetion rate 90%Detection targetOpaque Objects and Transparent ObjectsSupplyvoltageC:10-30VDCLeakagecurrent<<0.6mA</td>Responsefrequency(F)600Hz(DC)</td> <td>S12-D25MP1</td>	< <td>\$10%Light pointing angle3°Standard targewhite card reficetion rate 90%Detection targetOpaque Objects and Transparent ObjectsSupplyvoltageC:10-30VDCLeakagecurrent<<0.6mA</td> Responsefrequency(F)600Hz(DC)	\$10%Light pointing angle3°Standard targewhite card reficetion rate 90%Detection targetOpaque Objects and Transparent ObjectsSupplyvoltageC:10-30VDCLeakagecurrent<<0.6mA	S12-D25MP1		
Sensingdistance0-15CM0-6MSettingdistance(Sa0-1MM0-1MMAdjustment methodTail potentiometerSpot and beambeam invisible Spot visible size: 2/1/0.5mmHysteresis< <td><10%</td> Lightpointing angle3°Standard targewhite card reficetion rate 90%Detection targetOpaque Objects and Transparent ObjectsSupplyvoltageDC:10-30VDCLeakagecurrent≤0.6mAResponsefrequency(F)600Hz(DC)	<10%	S12-D25MP2			
Settingdistance(Sa0-1MMAdjustment methodTail potentiometerSpot and beambeam invisible Spot visible size: 2/1/0.5mmHysteresis<<10%	hrough-beam				
Adjustment methodTail potentiometerSpot and beambeam invisible Spot visible size: 2/1/0.5mmHysteresis≤10%Light pointing angle3°Standard targewhite card reficetion rate 90%Detection targetOpaque Objects and Transparent ObjectsSupplyvoltageDC:10-30VDCLeakagecurrent≤0.6mAResponsefrequency(F)600Hz(DC)	0-25M				
Spot and beambeam invisible Spot visible size: 2/1/0.5mmHysteresis≤10%Light pointing angle3°Standard targewhite card reficetion rate 90%Detection targetOpaque Objects and Transparent ObjectsSupplyvoltageDC:10-30VDCLeakagecurrent≤0.6mAResponsefrequency(F)600Hz(DC)	0-1MM				
Spot and beam Spot visible size: 2/1/0.5mm Hysteresis ≤10% Light pointing angle 3° Standard targe white card reficetion rate 90% Detection target Opaque Objects and Transparent Objects Supplyvoltage DC:10-30VDC Leakagecurrent ≤0.6mA Responsefrequency(F) 600Hz(DC)	Tail potentiometer				
Light pointing angle 3° Standard targe white card reficetion rate 90% Detection target Opaque Objects and Transparent Objects Supplyvoltage DC:10-30VDC Leakagecurrent ≤0.6mA Responsefrequency(F) 600Hz(DC)					
Standard targe white card reficetion rate 90% Detection target Opaque Objects and Transparent Objects Supplyvoltage DC:10-30VDC Leakagecurrent ≤0.6mA Responsefrequency(F) 600Hz(DC)	≤10%				
Detection target Opaque Objects and Transparent Objects Supplyvoltage DC:10-30VDC Leakagecurrent ≤0.6mA Responsefrequency(F) 600Hz(DC)	3°				
Supplyvoltage DC:10-30VDC Leakagecurrent ≤0.6mA Responsefrequency(F) 600Hz(DC)	white card reficetion rate 90%				
Leakagecurrent ≤0.6mA Responsefrequency(F) 600Hz(DC)	Opaque Objects and Transparent Objects				
Responsefrequency(F) 600Hz(DC)	DC:10-30VDC				
	≤0.6mA				
Ambientilluminance incandescent	600Hz(DC)				
Incandescent Incan	incandescent lights3000Lux sunshine≤100Lu				
Consunptioncurrent Diffuse reflection and Retro-reflective<15mAThrough-beam<2	Diffuse reflection and Retro-reflective<15mAThrough-beam<25mA				
Loadcurrent 200mA	200mA				
Voltagedrop DC<1V	DC<1V				
Circuitprotection short-circuit.EMIprotectionreversepolarityprotection	short-circuit.EMIprotectionreversepolarityprotection				
Outputindicator Red LEd	RedLEd				
Ambienttemperature -20~+55°C	-20~+55°C				
Shock 500m/s(50G) ineach X,Y,Z direction for 3 times	500m/s(50G) ineach X, Y,Z direction for 3 times				
Vibration 1mm amplitudeatfre quency10~55Hz(for1min) ineachX.Y Zdirection	1mm amplitudeatfre quency10~55Hz(for1min) ineachX.Y Zdirection for 2hours				
Protectiondegree IP65	IP65				
Connection 2mPVCcableor connector	2mPVCcableor connector				
Meterial Nickel-copperalloy	Nickel-copperalloy				
Sensingside PC	PC				

Dimension





Wenzhou Gtric Technology Co., Ltd.

GTRI

R

Wenzhou Gtric Technology Co., Ltd. TEL:0577-62734566 Web:http://www.gtric.com Mail:yaohaofeng@gtric.com